


2016 "Oh Baby Baby" Mystery Quilt - Clue 2

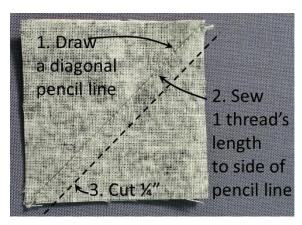
It's time to get marking and sewing!

Unit 1

Make 4 of these.



Start with a 2"x2" square of Fabric A and a 2" x 2" square of Fabric E. Lay them one on top of the other, right sides facing together. Draw a diagonal pencil line from one corner to the other. Sew across, following the line, yet sewing just 1 thread to the right of the line. Then cut and iron toward darker Fabric E.






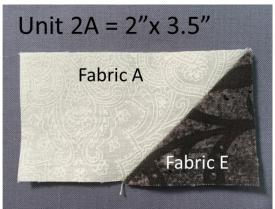




Unit 2A

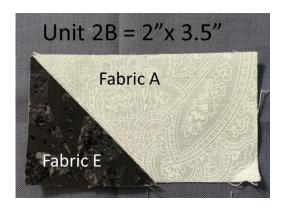
Using the same marking, sewing, and cutting process as you did with Unit 1, make **14** Unit 2As. (Make sure the Fabric E triangle is on the <u>lower right!</u>)





Unit 2B


Make 14 Unit 2Bs. (Make sure the Fabric E triangle is on the lower left!)





Unit 3

Make **8** of these. You'll need 8 - 2"x2" squares of Fabric B and 16 - 2"x2" squares of Fabric A.



Unit 4

Make 6 of these. You'll need 6 - 2"x2" squares of Fabric D and 12 - 2"x2" squares of Fabric A.



Unit 5 -- Put aside 18 - 2"x2" squares of Fabric C





In Summary

By the end of this clue you'll have:

4	UNIT 1s
14	UNIT 2As
14	UNIT 2Bs
8	UNIT 3s
6	UNIT 4s
18	UNIT 5s

Put them aside for now. You're done with Clue 2. Next week we have more marking and sewing to do!

Share Your Progress

Post questions and photos of your progress here:

https://www.facebook.com/groups/SimplyColorfulMysteryQuiltAlong/

Next Clue

Clue 3 will be posted by 7AM next Friday, January 29nd on the <u>Simply Colorful Website</u> and also on the <u>Simply Colorful Facebook Mystery Quilt Along Page</u>.

FiberCast – Every Friday Night

We'll work on the clues each week during Simply Colorful FiberCast.

We go LIVE at 8PM EST every Friday.

Please join us.

And don't forget to "subscribe" to <u>www.youtube.com/simplycolorful1</u> -- so you don't miss show reminders.