

## Spring FLING 2018 Mystery Quilt Challenge


## **CLUE #5**

This week we put Units I-a, I-b, II-1, and II-b together!




There are three different combinations to assemble. We'll call them "Grid Block 1," "Grid Block 2," and "Grid Block 3."


<u>Grid Block 1</u> – "Web together" four UNIT I-a's, one UNIT I-b, two UNIT II-a's, and two UNIT II-b's. (*That last sentence sounds like a foreign language, doesn't it?*) It might be easier to look at the diagrams below.



Grid Block 2 - "Web together" four UNIT I-a's, one UNIT I-b, and four UNIT II-b's.



Grid Block 3 – "Web together" four UNIT I-a's, one UNIT I-b, one UNIT II-a, & three UNIT II-b's.



Each finished block will measure 9" x 9". [unfinished will be 9.5" x 9.5"]

#	BABY-Sized	LAP- Sized	BIG LAP-Sized	FULL-Sized
Blocks to Make	51" x 51"	60" x 69"	69" x 69"	78" x 87"
	(size revised on 4/19, different from original 4/13 clue)			
Grid Block 1	4	2	4	2
Grid Block 2	5	10	13	21
Grid Block 3	4	9	8	13

Clue #6 will be published on May 18<sup>th</sup>, 2018 by 7AM EST on <a href="http://www.simplycolorful.com/18mqscrappyspringfling.html">http://www.simplycolorful.com/18mqscrappyspringfling.html</a>

APPENDIX: Clue Schedule

<u>Clue 1 – April 13, 2018</u> (Revised on 4/19)

Clue 2 – April 20, 2018

Clue 3 – April 27, 2018

Clue 4 – May 3, 2018 (note: this isn't a Friday)

Clue 5 – May 11, 2018

Clue 6 – May 18, 2018

Clue 7 – May 25, 2018 (note: the reveal happens on Friday of Memorial Day Weekend!)



Don't forget to subscribe to <a href="www.youtube.com/simplycolorful1">www.youtube.com/simplycolorful1</a>

Or Patreon: <a href="https://www.patreon.com/simplycolorful">www.patreon.com/simplycolorful</a> (thank you in advance!)