

# Spring FLING 2018 Mystery Quilt Challenge

**CLUE #6** This week we make more Units and assemble 4 long strips.

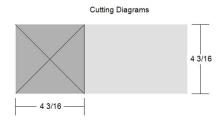
## <u>Unit VI-a</u>

Cut triangles from strips of G & D that measure 4 and 3/16 inches and then sew them back together, or use the paper piecing pattern on the last page of this clue. Finished block will measure 3" x 3". [unfinished = 3.5" x 3.5"]





## Cutting instruction:



#### Unit VI-b

Use the same process as you did for VI-a except substitute color C for D in this Unit.



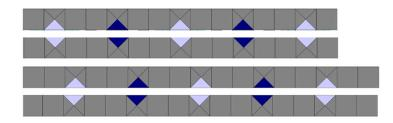


<u>Unit VI – c</u> -- Is just a piece of G fabric cut 3.5" x 3.5" square

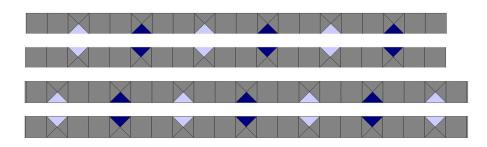
# Blocks to Make	BABY-Sized 51" x 51" (size revised on 4/19, different from original 4/13 clue)	LAP- Sized 60" x 69" (size revised on 4/19, different from original 4/13 clue)	BIG LAP-Sized 69" x 69" (size revised on 4/19, different from original 4/13 clue)	FULL-Sized 78" x 87" (size revised on 4/19, different from original 4/13 clue)
Unit VI-a	8	13	12	17
Unit VI-b	12	13	16	17
Unit VI-c	44	56	60	72

Sew the VI Units into 4 rows. Look below for the size of quilt you are making and assemble strips accordingly. (Yes, the FULL-sized bottom 2 rows don't line up like all the others.)

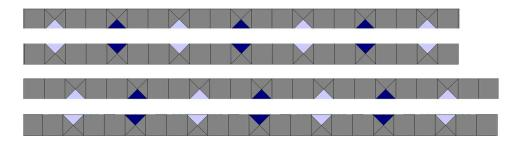
#### **BABY**



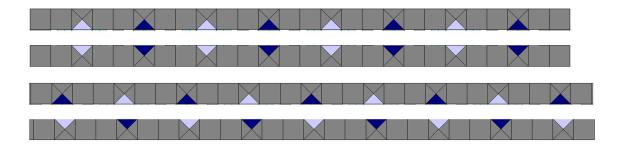
#### LAP



#### **BIG LAP**



#### **FULL**



The final clue [#7] will be published on May 25<sup>th</sup>, 2018 by 7AM EST on <a href="http://www.simplycolorful.com/18mqscrappyspringfling.html">http://www.simplycolorful.com/18mqscrappyspringfling.html</a>

APPENDIX: Clue Schedule

<u>Clue 1 – April 13, 2018</u> (Revised on 4/19)

Clue 2 – April 20, 2018

<u>Clue 3 – April 27, 2018</u>

Clue 4 - May 3, 2018 (note: this isn't a Friday)

Clue 5 - May 11, 2018

Clue 6 – May 18, 2018

Clue 7 – May 25, 2018 (note: the reveal happens on Friday of Memorial Day Weekend!)



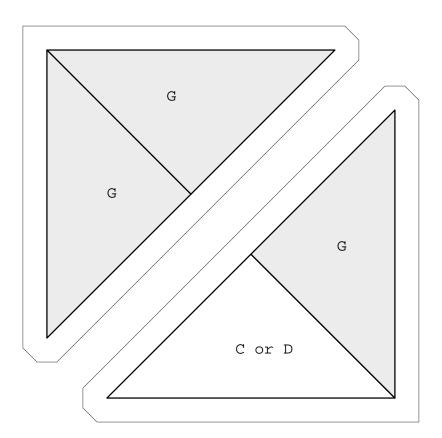
Don't forget to subscribe to <a href="www.youtube.com/simplycolorful1">www.youtube.com/simplycolorful1</a> for reminders when FiberCast goes LIVE.

Or support our effort through Patreon: <a href="www.patreon.com/simplycolorful">www.patreon.com/simplycolorful</a> (thank you in advance!)

# Simply Colorful Spring FLING Mystery Quilt 2018 - Clue 6

Use this for making UNIT VI-a and Unit VI-b

Finished size should measure 3" x 3" (unfinished is 3.5" x 3.5")



Page 4 of 4